
Ras Al Khaimah in

February 2021







Certificates of Origin

Number of Certificates of Origin



1,642

Value of Exported goods




433 million AED

Source: Ras Al Khaimah Chamber of Commerce & Industry

Tourism

Total Guest Nights Total Available Rooms



159,099

Total Arrivals

152,796

Average Length of Stay (No. of nights)

Total Room Nights

81,827

Source: Ras Al Khaimah Tourism Development Authority

Building Permits

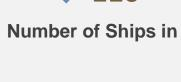






Quantity of Unloaded Goods

148,433 Tones





Quantity of Loaded Goods 4,727,881 Tones

Passengers Movements at RAK International Airport







11,819



Source: Ras Al Khaimah International Airport

Source: Ras Al Khaimah Municipality

RAKEZ - Licenses up to Feb

No. of Licenses

580

No. of Customers **Employees**



Industrial

15,195

22,815

30,347



Real Estate Transactions

(in AED)

Source: Sagr Seaport Authority – Ras Al Khaimah









Consumer Price Index

Consumer Piece Index for February

(2014 = 100)

-0.13%

Change Rate (Jan 2021 / Feb 2021)


105,80

-1.52%

Change Rate (Feb 2020 / Feb 2021)

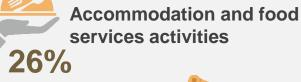
Source: RAK Center for Statistics & Studies

DED - New Licenses



Source: Ras Al Khaimah Economic Zone







Source: Dep. Of Economic Development – Ras Al Khaimah


Births and Deaths

Source: Ras Al Khaimah Municipality



Source: Courts Department - Ras Al Khaimah

Users of Public Transport



Source: Ras Al Khaimah Transport Authority

